Commercial Steel Frame Construction up to 4 Storeys: Lightweight Cladding.

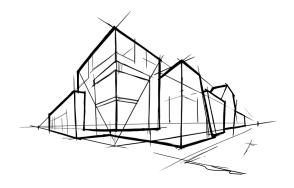
Intended Use of this Document

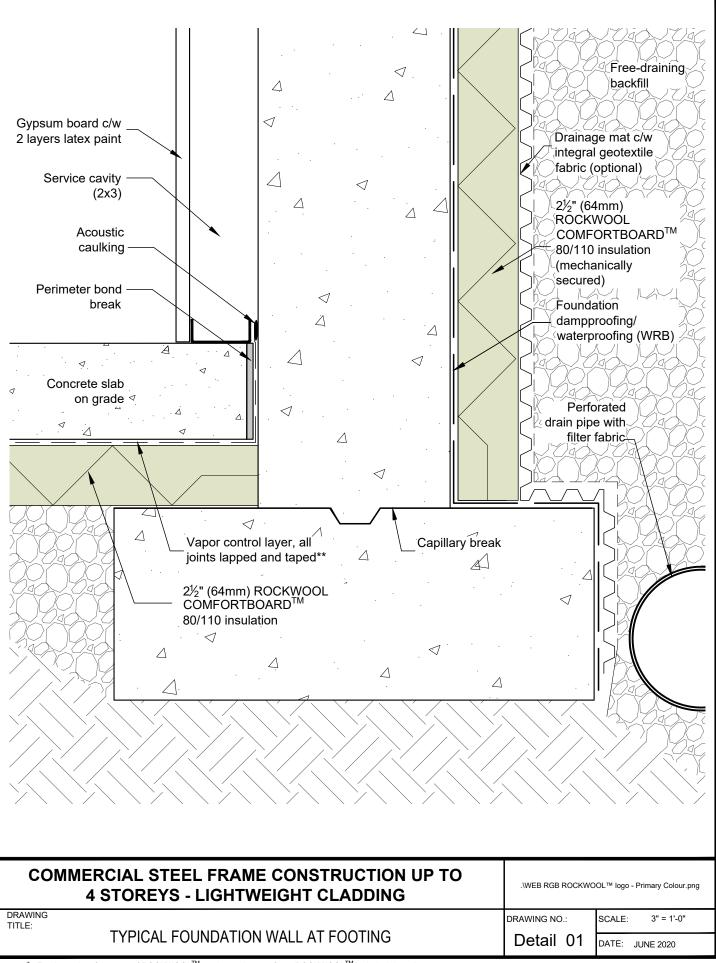
This document provides example key assembly interface details showing the use of ROCKWOOL[™] products within a split-insulated wall assembly for commercial buildings up to 4 stories.

The example details could be modified for other building types or applications. The intended use has been limited to 4 stories for the sole purpose of creating boundaries around the detail development. The example details are designed to be generally applicable across North America; however, specific end use applications vary widely as to design, materials, and environments. Therefore, what is appropriate in any specific end use application is a determination that must be made independently by the experienced Project Architect and/or Engineer in their own professional judgment. ROCKWOOL[™] fully disclaims any liability for any of the content contained herein whether such liability be premised on a theory of contract, tort, or otherwise. These example details are intended to provide architects, builders, and contractors with general guidance on the best practice approach to maintain:

- Air barrier continuity,
- Water resistant barrier (moisture barrier) continuity,
- Thermal continuity and minimizing thermal bridges,
- Cladding attachment and detailing, and
- Adequate drainage and ventilation of the wall cavity.

It is important to note these details show one method of constructing a split-insulated, exterior air barrier wall assembly; however, subtle changes at interface locations could be made to achieve the same intent. Review the building code requirements for your jurisdiction to ensure that all wall assembly detailing is in general conformance, or contact ROCKWOOLTM Building Science Support for support on your project.

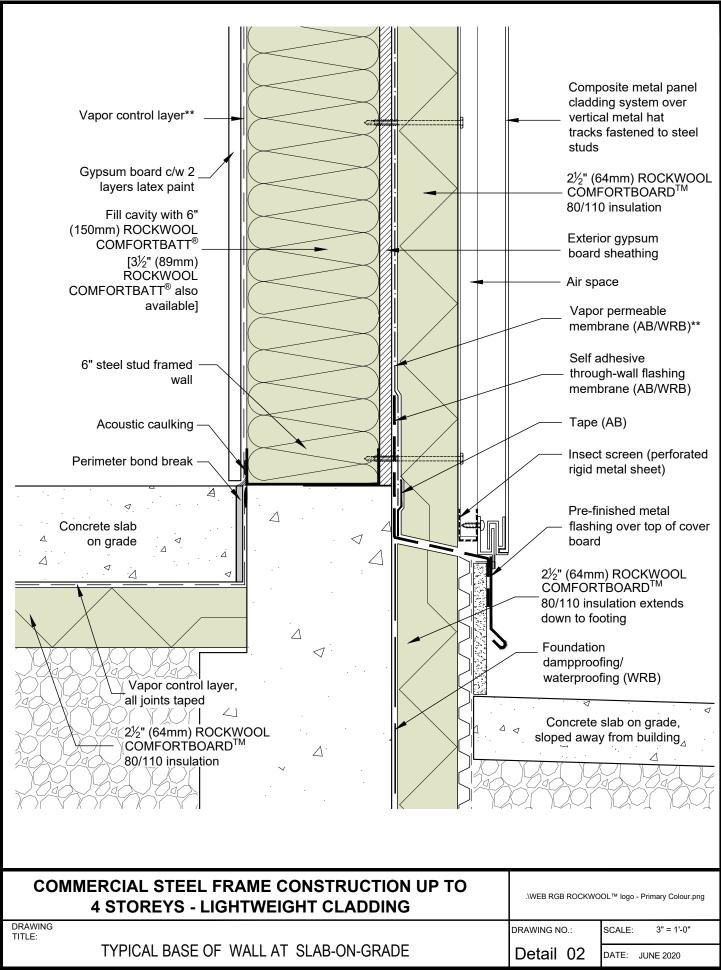




* For thermal performance of ROCKWOOLTM products, please refer to ROCKWOOLTM technical data sheets

4:22 PM

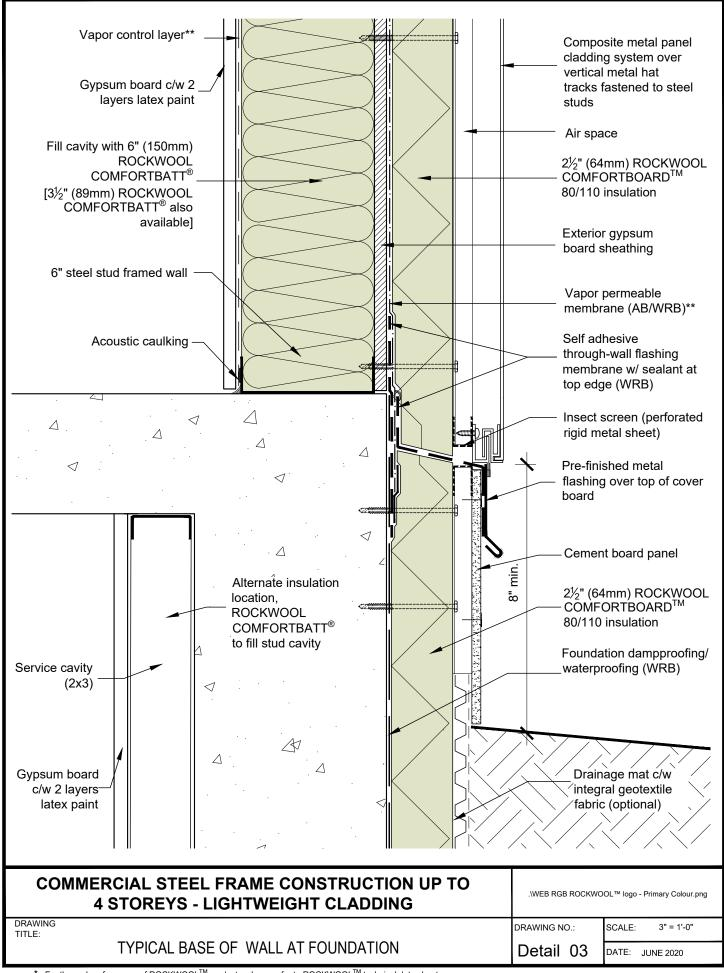
11 2020



For thermal performance of ROCKWOOLTM products, please refer to ROCKWOOLTM technical data sheets

** For climate zone specific considerations for thermal, air and vapor control layer properties and requirements, please contact ROCKWOOLTM Building Science for support.

une 11 2020 4:22

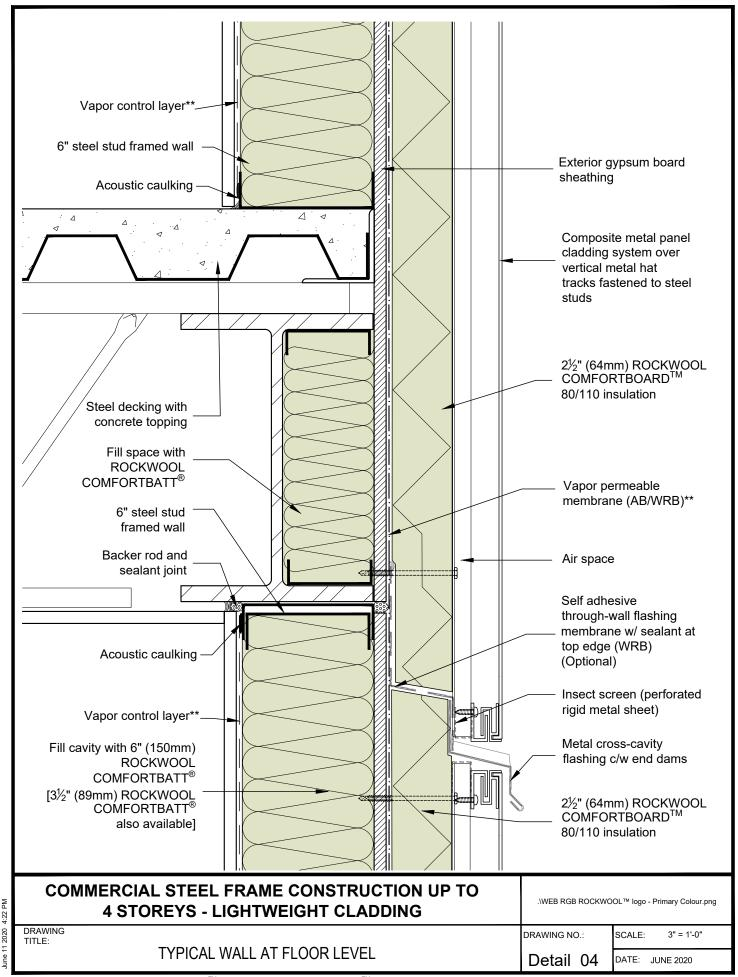


For thermal performance of ROCKWOOL[™] products, please refer to ROCKWOOL[™] technical data sheets

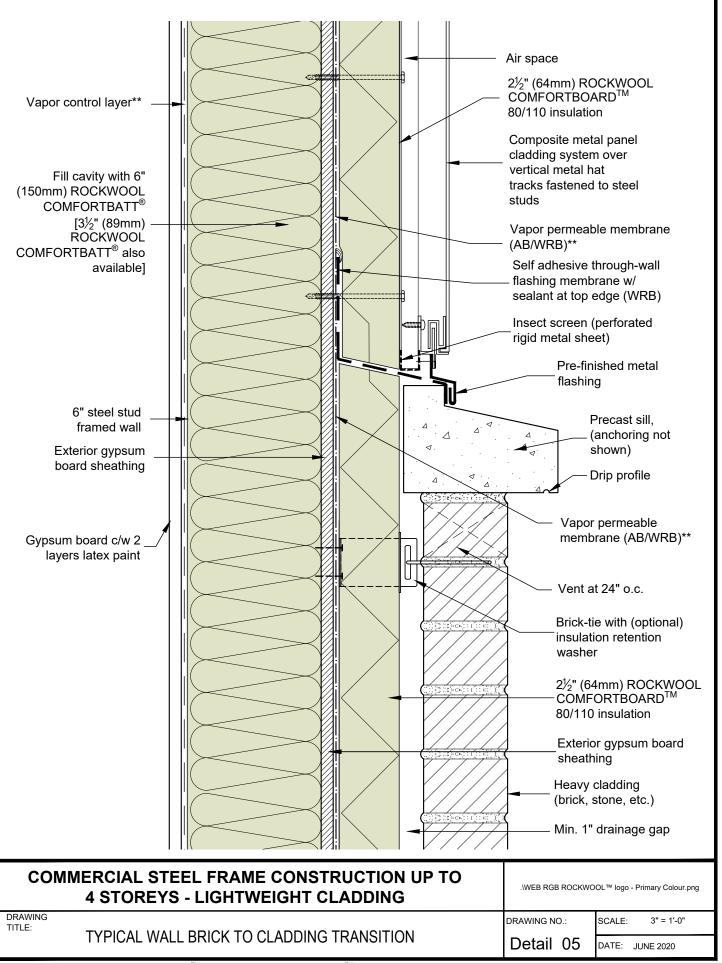
Ξ

53

2020



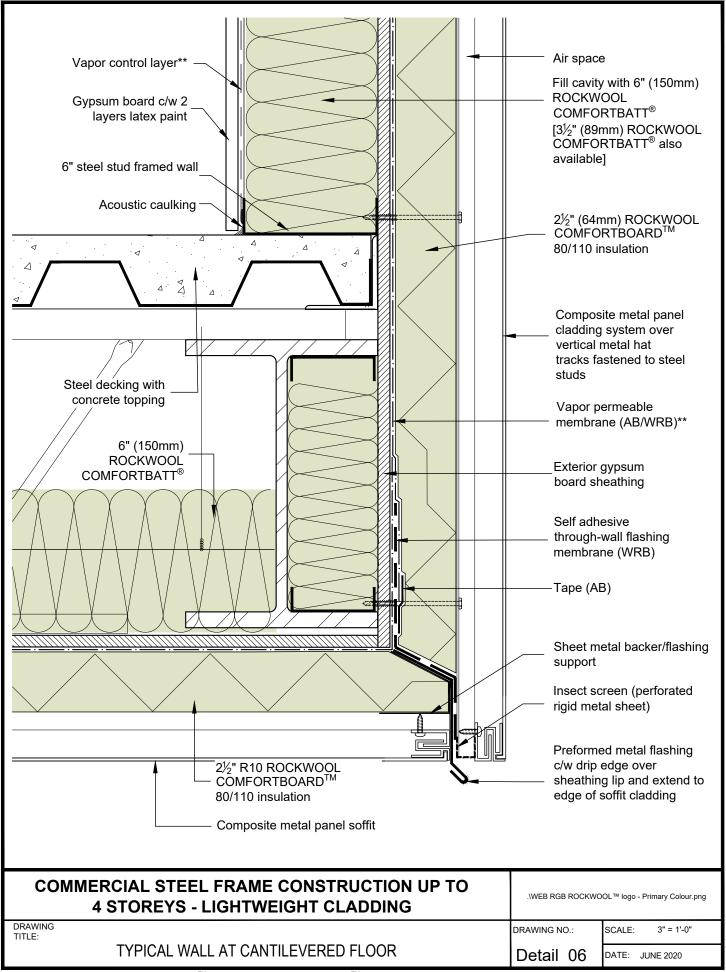
For thermal performance of ROCKWOOL[™] products, please refer to ROCKWOOL[™] technical data sheets



For thermal performance of ROCKWOOLTM products, please refer to ROCKWOOLTM technical data sheets

4:22 PM

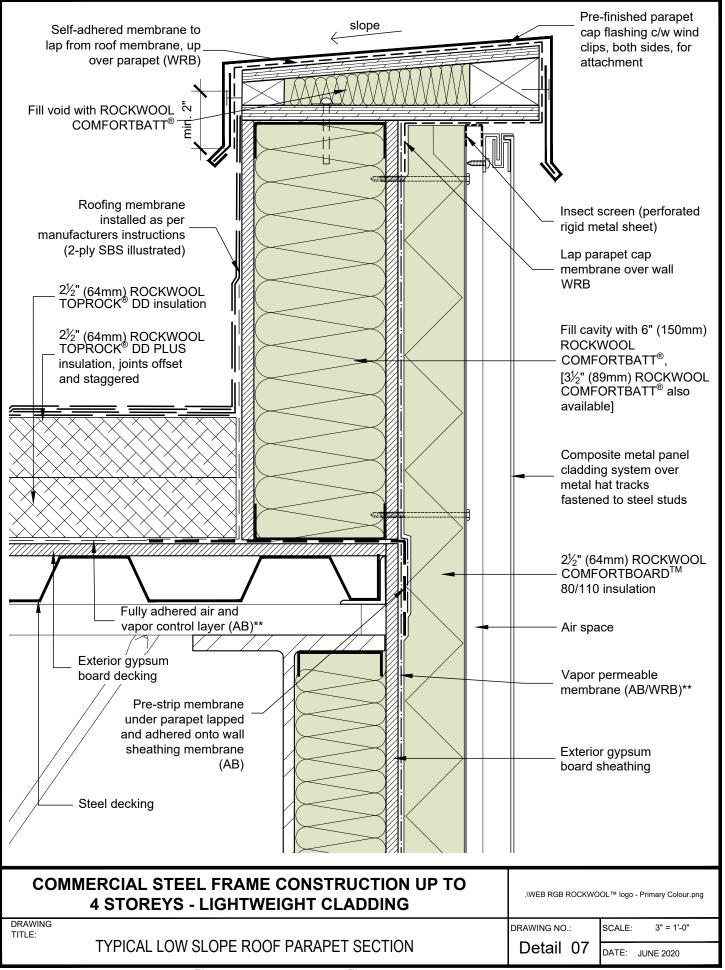
2020



For thermal performance of ROCKWOOL[™] products, please refer to ROCKWOOL[™] technical data sheets

4:23 PM

11 2020

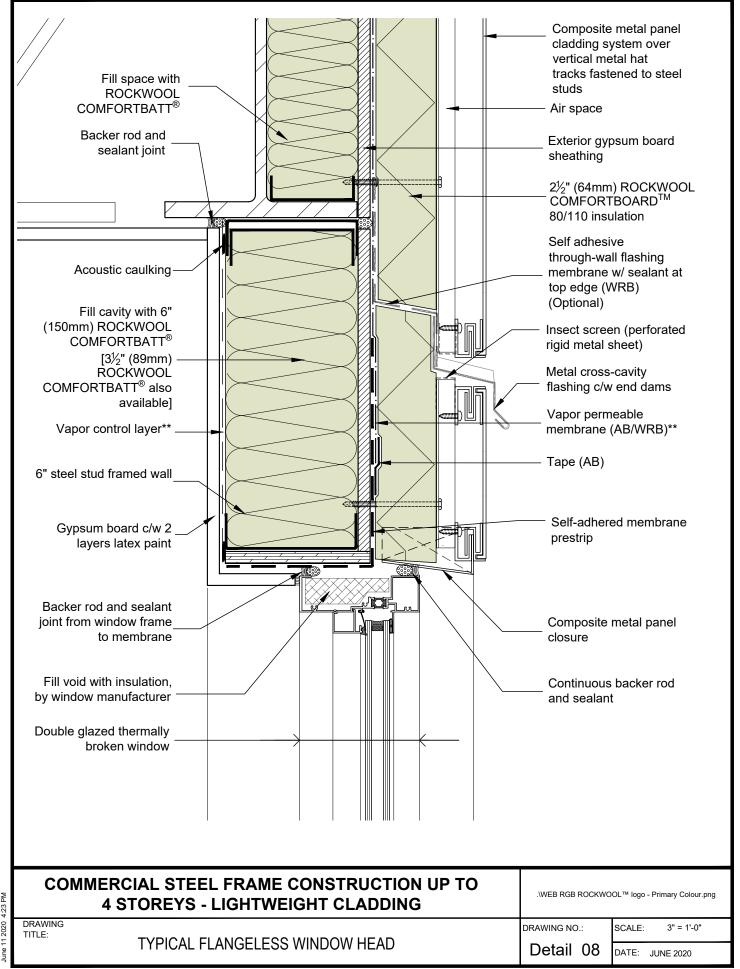


For thermal performance of ROCKWOOL[™] products, please refer to ROCKWOOL[™] technical data sheets

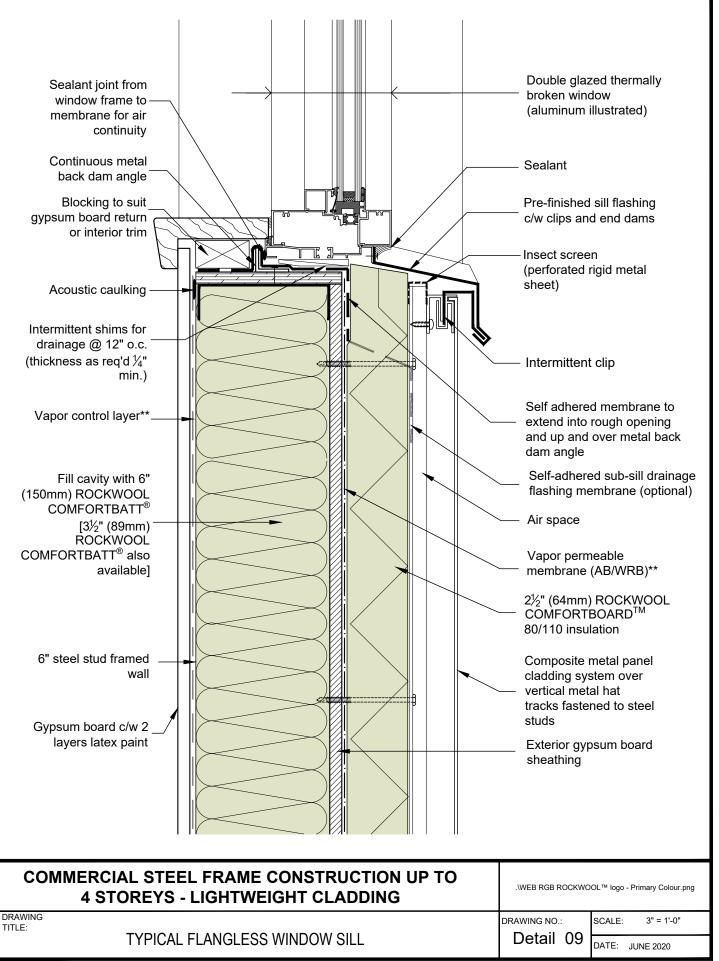
Z

23

11 2020



For thermal performance of ROCKWOOLTM products, please refer to ROCKWOOLTM technical data sheets



For thermal performance of ROCKWOOLTM products, please refer to ROCKWOOLTM technical data sheets

Б

4:23

11 2020

Gypsum board c/w 2 layers latex paint	
Fill cavity with 6" (150mm)	Blocking to suit gypsum board return or interior trim
[3½" (89mm) ROCKWOOL COMFORTBATT [®] also available] Vapor permeable start strip to extend into rough opening	Backer rod and sealant joint from window frame to membrane for air barrier continuity
	Fill void with insulation, by window manufacturer Double glazed thermally
	(aluminum illustrated)
	Continuous backer
Composite metal panel cladding system	rod and sealant
Exterior gypsum board sheathing 1 1/2" metal hat track fastened with long fasteners	flashing below Composite metal panel jamb closure
Vapor permeable membrane jamb prestrip (AB/WRB)**	
2½" (64mm) ROCKWOOL COMFORTBOARD [™] 80/110 insulation Air space	
COMMERCIAL STEEL FRAME CONSTRUCTION UP TO 4 STOREYS - LIGHTWEIGHT CLADDING	.\WEB RGB ROCKWOOL™ logo - Primary Colour.png
DRAWING TITLE: TYPICAL FLANGLESS WINDOW JAMB	DRAWING NO.: SCALE: 3" = 1'-0" Detail 10 DATE: JUNE 2020

June 11 2020 4:23 PM

* For thermal performance of ROCKWOOL[™] products, please refer to ROCKWOOL[™] technical data sheets
** For climate zone specific considerations for thermal, air and vapor control layer properties and requirements, please contact ROCKWOOL[™] Building Science for support.